GC2RGDSL



CATEGORY

GENERAL COUNTERS & BACK BARS

RANGE

GLASS CHILLER

UNIT

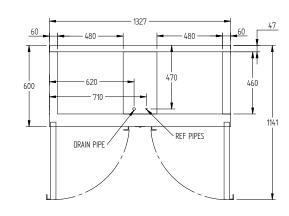
RFFRIGFRATOR

TVDE

DEMOTE

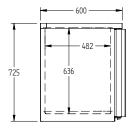
DOORS

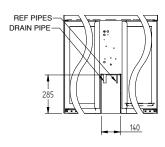
2

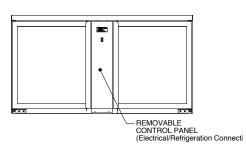














SPECIFICATIONS	
CAPACITY - BASKETS/DOOR (NOT INCLUDED)	4 Baskets
TEMPERATURE	1°C / 4°C
SPRING LOAD	YES
DIMENSIONS - W X D X H (ON LEGS) MM	1327 W x 600 D x 875 H
WEIGHT UNPACKED (KG)	100
STANDARD INCLUSIONS ***	
DOOR TYPE	Standard: GD (Glass Door)
FINISH (INTERIOR AND EXTERIOR EXCLUDING REAR AND UNDER)	SS (Stainless Steel)
SPRING LOADING CAGE	2
ELECTRICAL	
POWER SUPPLY	10 amp
FRIDGE MODELS RUNNING AMPS	0.5
GAS TYPE	
REFRIGERANT	R404a
REFRIGERATION WATTAGES FOR REMOTE UNITS	
REMOTE WATTAGES	750 @ -5° C SST
	-

^{***} For **OPTIONS** refer to the current Williams Price Guide